

# **Heathrow Performance Report**

Service Quality Rebate and Bonus - January 2018

Integrated Planning and Performance - Airport Operations Printed: 22 February 2018



# Heathrow Performance Report January 2018

Passenger Experience and Service Level Perform	nance		J		
	T2	Т3	T4	T5	
Departure lounge seat availability*  Ease of finding a seat	4.36	4.12	4.30	4.06	
Cleanliness* Overall cleanliness of the terminal	4.39	4.19	4.21	4.27	
Wayfinding*  Ease of finding your way around the airport	4.32	4.23	4.25	4.23	
Flight information* Accuracy and ease of finding flight information	4.42	4.39	4.40	4.37	
Wi-Fi* Ease of using WiFi	4.20	4.16	4.17	4.15	
Security* Passenger satisfaction	4.27	4.23	4.24	4.19	
CSA queues - Times queue <5 minutes  Based on 15min time periods measured	98.11%	98.39%	98.16%	99.01%	
CSA queues - Times queue <10 minutes  Based on 15min time periods measured	99.95%	100%	100%	99.98%	
Staff search Based on 15min time periods measured	99.72%	99.82%	100%	97.71%	
Transfer Search  Based on 15min time periods measured	97.97%	96.82%	99.81%	98.56%	
	СТА	Cargo	EastSide	Т5	SouthSide
Control Post Security Search	98.02%	95.07%	97.38%	96.98%	95.38%

\* SQRB calculation based on moving annual average (MAA) for these metrics

# Heathrow Making every journey bet

99.64%

### **Service Level Performance**

Service Level 1 errormance	T2	Т3	T4	T5	ALL
PSE (General) Availability of Passenger Sensitive Equipment (General)	99.63%	99.68%	99.49%	99.50%	
PSE (Priority) Availability of Passenger Sensitive Equipment (Priority)	99.45%	99.53%	99.86%	99.00%	
Stands Availability of stands	99.72%	99.84%	99.83%	99.80%	
FEGP Availability of Fixed Electrical Ground Power	100%	99.98%	100%	99.97%	
Jetties Availability of Air-Bridges	99.94%	99.60%	99.40%	99.86%	
PCA Availability of Pre-conditioned Air	99.96%	99.99%		99.93%	
SEGs	99.93%	99.98%	99.95%	99.93%	
Pier Service* % Pier served passengers	97.84%	95.42%	99.98%	90.78%	
Arrivals Reclaims Bag reclaim belts availability	99.61%	99.61%	99.48%	99.89%	
Aerodrome congestion					
TTS - One car				00.040/	

### Financial Report- Bonus and Rebates

TTS - Two cars

Track Transit System - one car availability

Track Transit System - % time two cars available

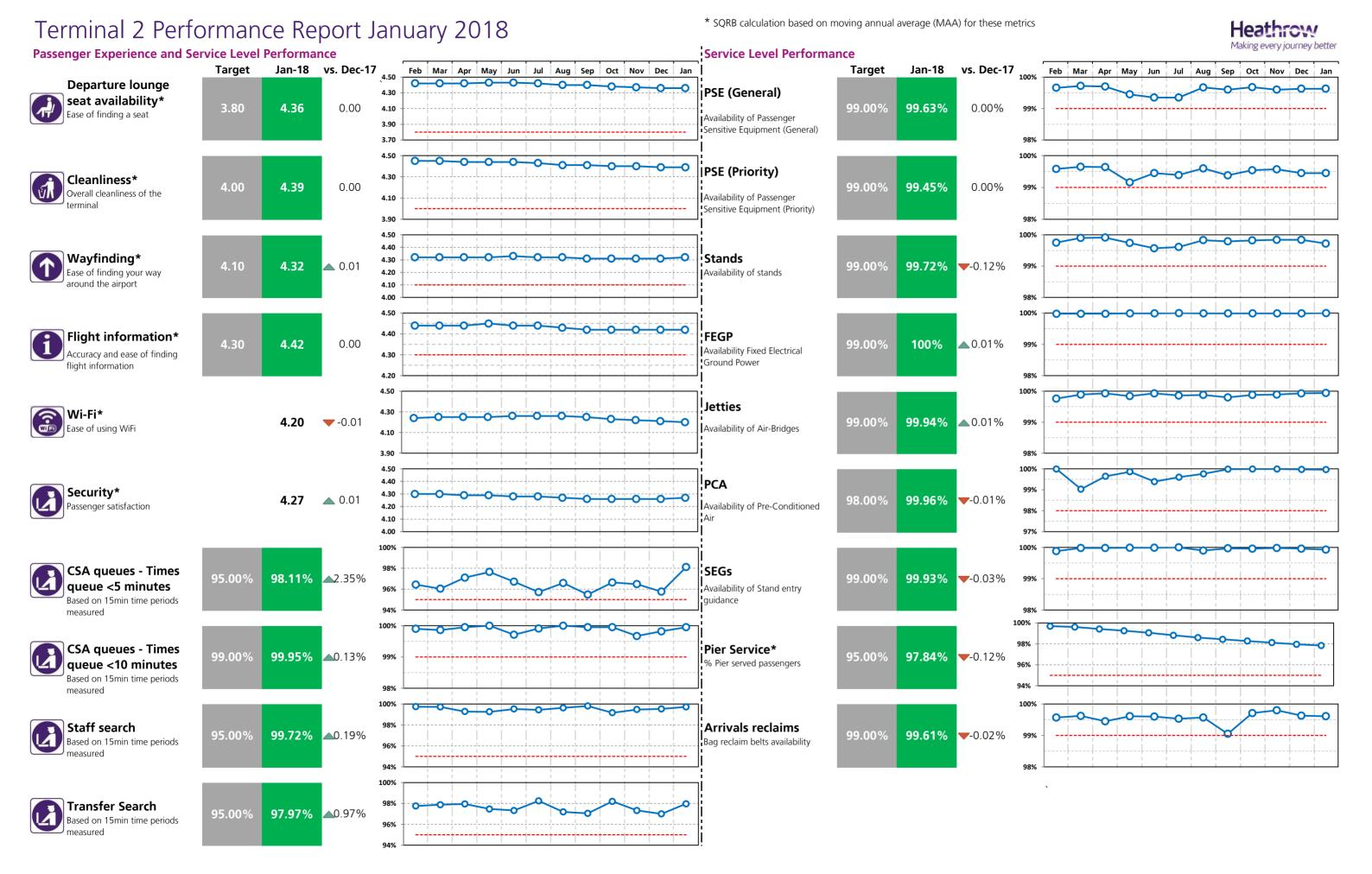
				Reb	ates:					
			Jan -	2018					ΥT	D
	T2	Т3	T4	Т5	Campus		mated bate		mated bate	Total Failures
Departure lounge seat availability						£	-	£	-	0
Cleanliness	<b>Ø</b>					£	-	£	-	0
Wayfinding	<b>Ø</b>					£	-	£	-	0
Flight information	igoremsize					£	-	£	-	0
CSA Queues - Both	igoremsize					£	-	£	-	0
Staff Search	$\bigcirc$					£	-	£	-	0
Transfer search	igoremsize					£	-	£	-	0
Passenger Sensitive Equipment (General)	igoremsize					£	-	£	-	0
Passenger Sensitive Equipment (Priority)	<b>②</b>					£	-	£	-	0
Stands	igoremsize					£	-	£	-	0
FEGP	<b>②</b>	<b>②</b>				£	-	£	-	0
Jetties						£	-	£	-	0
Pre-conditioned air	<b>②</b>					£	-	£	-	0
Stand entry guidance	<b>Ø</b>					£	-	£	-	0
Pier Service	<b>Ø</b>					£	-	£	-	0
Arrivals reclaims						£	-	£	-	0
Control Posts Search						£	-	£	-	0
Aerodrome Congestion					<b>Ø</b>	£	-	£	-	0
					Total	£	-	£	-	0

				<b>Bonuses:</b>									
				Jan - 2018			YTD						
Lower Threshold	Upper Threshold	T2	Т3	T4	Т5	Estimated Bonus	Estimated Bonus	Total Pass					
4.10	4.50	4.36	4.12	4.30	4.06	£ -	£ -	0					
4.20	4.50	4.39	4.19	4.21	4.27	£ -	£ -	0					
4.20	4.50	4.32	4.23	4.25	4.23	£ 52,620	£ 52,620	1					
4.40	4.70	4.42	4.39	4.40	4.37	£ -	£ -	0					
					Total	£ 52,620	£ 52,620	1					

**Bonus:** All business units must exceed Lower Threshold.

Lowest Score will be used to calculate bonus term each month for qualifying measures

Financial year is from January 2018 - December 2018



# Terminal 2 Performance Report January 2018

# Financial Report - Bonus and Rebates





Cleanliness         £         -         £         -         0           Wayfinding         £         -         £         -         0           Flight information         £         -         £         -         0           CSA queues - Both         £         -         £         -         0           Staff search         £         -         £         -         0           Transfer search         £         -         £         -         £         -         0           PSE (General)         £         -         £         -         £         -         0           PSE (Priority)         £         -         £         -         £         -         0           Stands         £         -         £         -         £         -         0         0         -         -         0         0         -         -         0         0         -         -         0         0         -         -         0         0         -         -         0         0         -         -         0         0         -         -         0         0         -         -         <		J	lan - 2018		Yea	r-to-Da	te
Cleanliness       Image: square of the content of the co			Estimated Rel	oate	Estimated Re	bate	
Wayfinding         €         -         £         -         0           Flight information         €         -         £         -         £         -         0           CSA queues - Both         €         £         -         £         -         0           Staff search         €         £         -         £         -         0           Transfer search         €         £         -         £         -         0           PSE (General)         €         £         -         £         -         0           PSE (Priority)         €         £         -         £         -         0           Stands         €         £         -         £         -         0           FEGP         €         £         -         £         -         0           Jetties         €         £         -         £         -         0           PCA         €         £         -         £         -         0           SEGs         €         £         -         £         -         0           Pier Service         €         £         -	Departure lounge seat availability		£	-	£	-	0
Flight information  CSA queues - Both  Staff search  Staff	Cleanliness		£	-	£	-	0
CSA queues - Both	Wayfinding		£	-	£	-	0
Staff search	Flight information		£	-	£	-	0
Transfer search	CSA queues - Both		£	-	£	-	0
PSE (General)	Staff search		£	-	£	-	0
PSE (Priority)         Image: Control of the cont	Transfer search		£	-	£	-	0
Stands       ♥       £       -       £       -       0         FEGP       ♥       £       -       £       -       0         Jetties       ♥       £       -       £       -       0         PCA       ♥       £       -       £       -       0         SEGs       ♥       £       -       £       -       0         Pier Service       ♥       £       -       £       -       0         Arrivals reclaims       ♥       £       -       £       -       0	PSE (General)		£	-	£	-	0
FEGP	PSE (Priority)		£	-	£	-	0
Jetties         ✓         £         -         £         -         0           PCA         ✓         £         -         £         -         0           SEGs         ✓         £         -         £         -         0           Pier Service         ✓         £         -         £         -         0           Arrivals reclaims         ✓         £         -         £         -         0	Stands		£	-	£	-	0
PCA       ©       £       -       £       -       0         SEGs       ©       £       -       £       -       0         Pier Service       Ø       £       -       £       -       0         Arrivals reclaims       Ø       £       -       £       -       0	FEGP		£	-	£	-	0
SEGs       Ø       £       -       £       -       0         Pier Service       Ø       £       -       £       -       0         Arrivals reclaims       Ø       £       -       £       -       0	Jetties		£	-	£	-	0
Pier Service         ✓ £         -         £         -         0           Arrivals reclaims         ✓ £         -         £         -         0	PCA		£	-	£	-	0
Arrivals reclaims <b>f</b> - <b>f</b> - 0	SEGs		£	-	£	-	0
	Pier Service		£	-	£	-	0
<b>f</b> - <b>f</b> - 0	Arrivals reclaims		£	-	£	-	0
			£	-	£	-	0

**Bonuses:** 

					Jan - 2	018		ate	
	Measure	Lower Threshold	Upper Threshold	Actual		ated Bonus (All Terminals)	Esti	mated Bonus (All Terminals)	Number of Bonus
Departure lounge seat availability	MAA	4.10	4.50	4.36	£	-	£	-	0
Cleanliness	MAA	4.20	4.50	4.39	£	-	£	-	0
Wayfinding	MAA	4.20	4.50	4.32	£	52,620	£	52,620	1
Flight information	MAA	4.40	4.70	4.42	£	-	£	-	0
					£	52,620	£	52,620	1

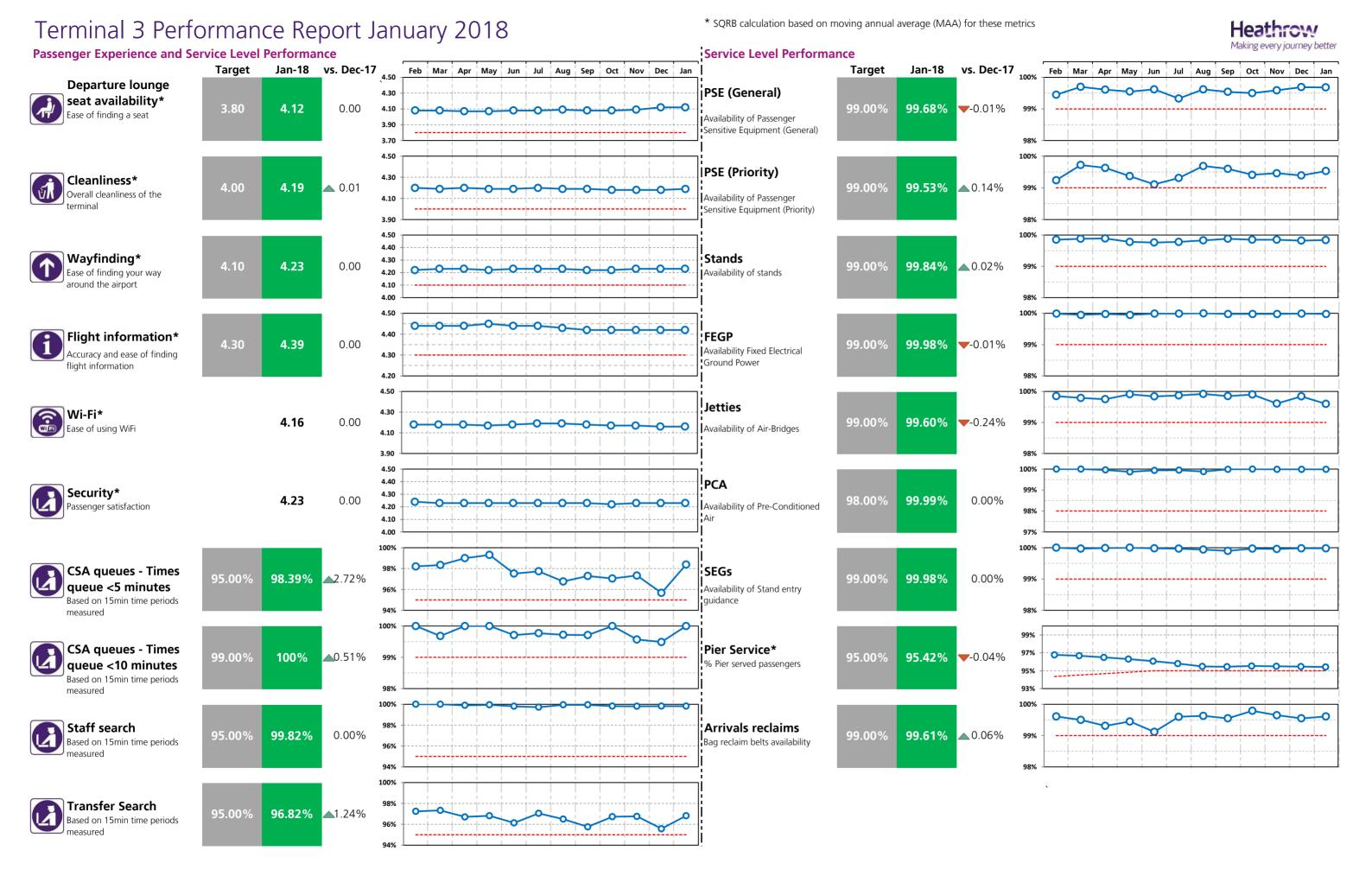
### **Credit Notes:**

Will be raised and allocated to the relevant parties that used the terminal in the relevant month pro-rata with the airport charges incurred for passenger services in that month.

Financial year is from January 2018 - December 2018

**Bonus:** All business units must exceed Lower Threshold.

Lowest Score will be used to calculate bonus term each month for qualifying measures



# Terminal 3 Performance Report January 2018

# Financial Report - Bonus and Rebates



**Rebates:** 

		Jan - 2018		}	Year-to-Da	
	Target Achieved	Estimated Rel	bate	Estimate	d Rebate	Number of failures
Departure lounge seat availability		£	-	£	-	0
Cleanliness		£	-	£	-	0
Wayfinding		£	-	£	-	0
Flight information		£	-	£	-	0
CSA queues - Both		£	-	£	-	0
Staff search		£	-	£	-	0
Transfer search		£	-	£	-	0
PSE (General)		£	-	£	-	0
PSE (Priority)		£	-	£	-	0
Stands		£	-	£	-	0
FEGP		£	-	£	-	0
Jetties		£	-	£	-	0
PCA		£	-	£	-	0
SEGs		£	-	£	-	0
Pier Service		£	-	£	-	0
Arrivals reclaims		£	-	£	-	0
		£	-	£	-	0

**Bonuses:** 

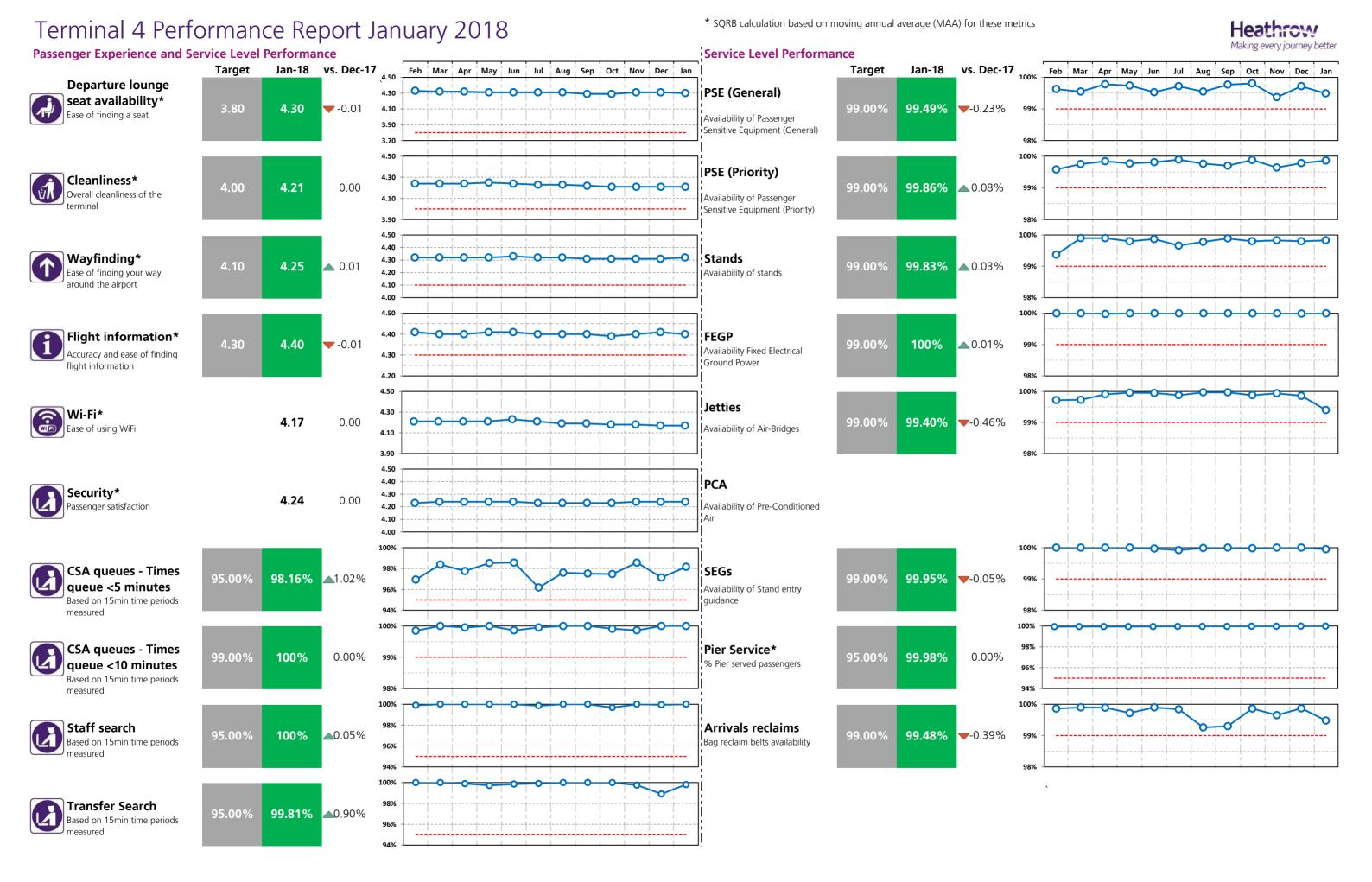
					Jan -	2018	Year-to-Date		
		Lower	Upper	Actual	Estim	ated Bonus (All	Esti	mated Bonus (All	Number of
	Measure	Threshold	Threshold	Actual		Terminals)		Terminals)	Bonus
Departure lounge seat availability	MAA	4.10	4.50	4.12	£	-	£	-	0
Cleanliness	MAA	4.20	4.50	4.19	£	-	£	-	0
Wayfinding	MAA	4.20	4.50	4.23	£	52,620	£	52,620	1
Flight information	MAA	4.40	4.70	4.39	£	-	£	-	0
					£	52,620	£	52,620	1

### **Credit Notes:**

Will be raised and allocated to the relevant parties that used the terminal in the relevant month pro-rata with the airport charges incurred for passenger services in that month.

Financial year is from January 2018 - December 2018

**Bonus:** All business units must exceed Lower Threshold.



# Terminal 4 Performance Report January 2018

# Financial Report - Bonus and Rebates



**Rebates:** 

		Jan - 2018		Year-to-D	ate
	Target Achieved	Estimated Reba	ite	Estimated Rebate	Number of failures
Departure lounge seat availability		£	-	£ -	0
Cleanliness		£	-	£ -	0
Wayfinding		£	-	£ -	0
Flight information		£	-	£ -	0
CSA queues - Both		£	-	£ -	0
Staff search		£	-	£ -	0
Transfer search		£	-	£ -	0
PSE (General)		£	-	£ -	0
PSE (Priority)		£	-	£ -	0
Stands		£	-	£ -	0
FEGP		£	-	£ -	0
Jetties		£	-	£ -	0
PCA					
SEGs		£	-	£ -	0
Pier Service		£	-	£ -	0
Arrivals reclaims		£	-	£ -	0
		£	-	£ -	0

**Bonuses:** 

					Jan - 2018		Year-to-Da	te
		Lower	Upper	Actual	<b>Estimated Bonus</b>		stimated Bonus	Number of
	Measure	Threshol	Threshol	/ tetaai	(All Terminals)		(All Terminals)	Bonuses
Departure lounge seat availability	MAA	4.10	4.50	4.30	£ -	£	-	0
Cleanliness	MAA	4.20	4.50	4.21	£ -	£	-	0
Wayfinding	MAA	4.20	4.50	4.25	£ 52,620	£	52,620	1
Flight information	MAA	4.40	4.70	4.40	£ -	£	-	0
					£ 52,620	£	52,620	1

### **Credit Notes:**

Will be raised and allocated to the relevant parties that used the terminal in the relevant month pro-rata with the airport charges incurred for passenger services in that month.

Financial year is from January 2018 - December 2018

**Bonus:** All business units must exceed Lower Threshold.

Lowest Score will be used to calculate bonus term each month for qualifying measures



# Terminal 5 Performance Report January 2018

# Financial Report - Bonus and Rebates



Rebates:

		Jan - 2018		Year-to-Da	ate
	Target Achieved	Estimated Rebate	е	Estimated Rebate	Number of failures
Departure lounge seat availability		£ -		£ -	0
Cleanliness		£ -	:	£ -	0
Wayfinding		£ -		£ -	0
Flight information		£ -	:	£ -	0
CSA queues - Both		£ -		£ -	0
Staff search		£ -	:	£ -	0
Transfer search		£ -		£ -	0
PSE (General)		£ -	:	£ -	0
PSE (Priority)		£ -	:	£ -	0
Stands		£ -	:	£ -	0
FEGP		£ -		£ -	0
Jetties		£ -	:	£ -	0
PCA		£ -		£ -	0
SEGs		£ -		£ -	0
Pier Service					
Arrivals reclaims		£ -	:	£ -	0
		£ -	:	£ -	0

Bonuses

					Jan - 20	18		te	
		Lower	Upper	Actual	Estimate	ed Bonus (All	Esti	mated Bonus (All	Number of
	Measure	Threshol	Threshol	Actual	Ter	minals)		Terminals)	Bonus
Departure lounge seat availability	MAA	4.10	4.50	4.06	£	-	£	-	0
Cleanliness	MAA	4.20	4.50	4.27	£	-	£	-	0
Wayfinding	MAA	4.20	4.50	4.23	£	52,620	£	52,620	1
Flight information	MAA	4.40	4.70	4.37	£	-	£	-	0
					£	52,620	£	52,620	1

### **Credit Notes:**

Will be raised and allocated to the relevant parties that used the terminal in the relevant month pro-rata with the airport charges incurred for passenger services in that month.

Financial year is from January 2018 - December 2018

**Bonus:** All business units must exceed Lower Threshold.

Lowest Score will be used to calculate bonus term each month for qualifying measures

All bonus measures are based on MAA

# Campus Performance Report January 2018

## Financial Report - Bonus and Rebates



# Heathrey Making every journey better